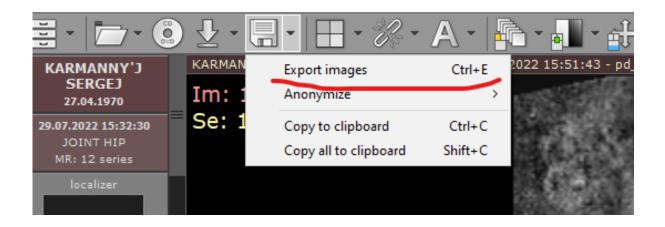
Recommendations for preparing illustrations for the «Sechenov Medical Journal»

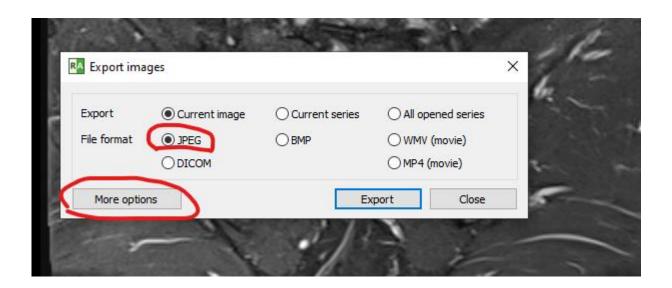
In the settings of the programme you use to view CT, MRI, etc. images, please always look for the parameters of the maximum possible output image size.

4 steps to download images with maximum resolution and size from RadiAnt DICOM:

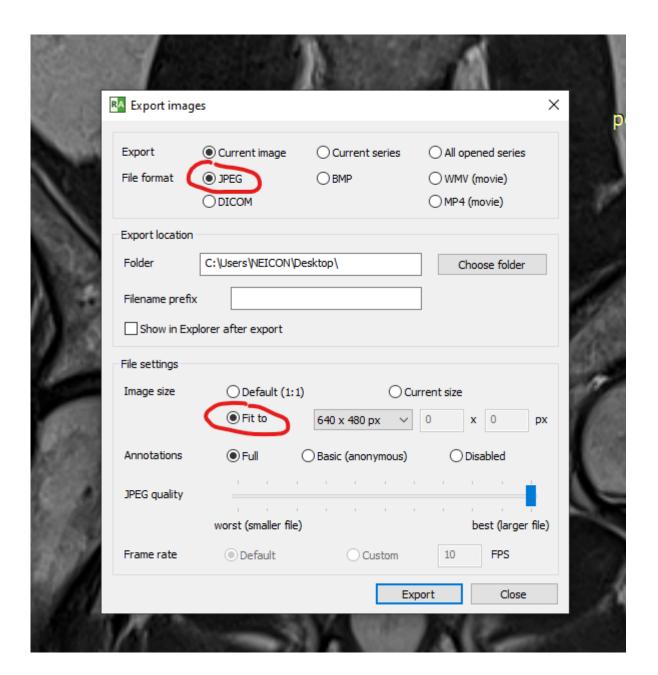
STEP 1.



STEP 2



STEP 3



STEP 4

RA Export image	es			,	×
Export File format	© Current image © JPEG DICOM	Current series	○ WMV (m	○ All opened series○ WMV (movie)○ MP4 (movie)	
Export location Folder Filename prefix	C:\Users\NEICON\t	Desktop\	Choo	se folder	-
Show in Exp	Olorer after export	1) ()(Current size		
Annotations	● Full	1920 x 1080 px Custom 160 x 120 px 320 x 240 px 640 x 480 px	0 x	0 px	Ş
JPEG quality Frame rate	worst (smaller file	800 x 600 px 1024 x 768 px 1200 x 720 px 1920 x 1080 px	be	est (larger file)	od om
		Ex	xport	Close	